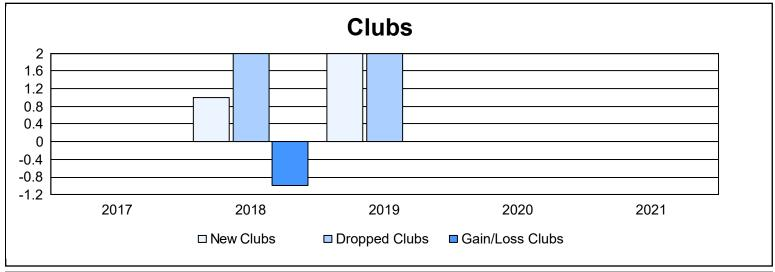
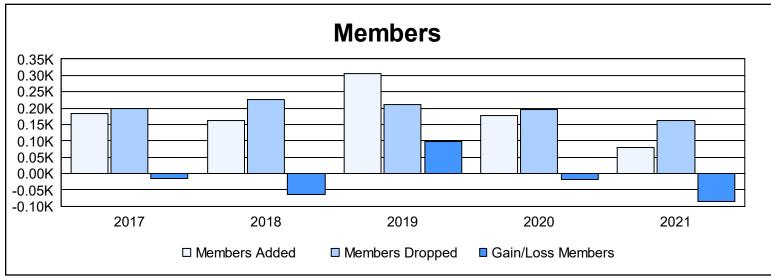
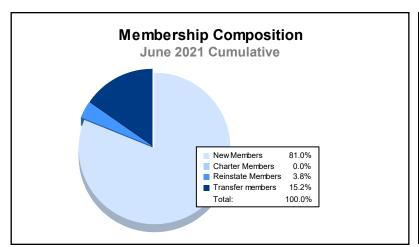
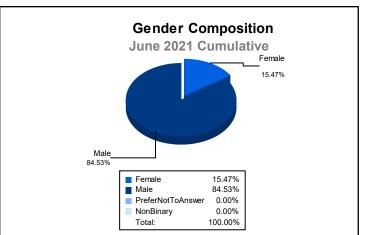
District 111BS As of June 2021 Cumulative

Year	New Clubs	Dropped Clubs	Gain/ Loss Clubs	New Members	Charter Members	Reinstate Members	Transfer Members	Total Member Added	Total Members Dropped	Gain/ Loss Members
2016-2017	0	0	0	164	0	3	16	183	198	-15
2017-2018	1	2	-1	118	21	1	22	162	227	-65
2018-2019	2	2	0	144	102	3	58	307	210	97
2019-2020	0	0	0	162	5	2	9	178	195	-17
2020-2021	0	0	0	64	0	3	12	79	163	-84
Average	1	1	0	130	26	2	23	182	199	-17









MBR0065 Page 2 of 2 8/17/2021 9:40:56AM